# **Oracle® Fusion Middleware**

Oracle TopLink Concepts 11*g* Release 1 (11.1.1) **E26045-02** 

June 2013

This document provides conceptual information about the components and technologies that comprise Oracle TopLink.



Oracle Fusion Middleware Oracle TopLink Concepts, 11g Release 1 (11.1.1)

E26045-02

Copyright © 2002, 2013, Oracle and/or its affiliates. All rights reserved.

Primary Author: Thomas Pfaeffle

Contributing Author: Doug Clarke, Blaise Doughan, Peter Krogh, Gordon Yorke

This software and related documentation are provided under a license agreement containing restrictions on use and disclosure and are protected by intellectual property laws. Except as expressly permitted in your license agreement or allowed by law, you may not use, copy, reproduce, translate, broadcast, modify, license, transmit, distribute, exhibit, perform, publish, or display any part, in any form, or by any means. Reverse engineering, disassembly, or decompilation of this software, unless required by law for interoperability, is prohibited.

The information contained herein is subject to change without notice and is not warranted to be error-free. If you find any errors, please report them to us in writing.

If this is software or related documentation that is delivered to the U.S. Government or anyone licensing it on behalf of the U.S. Government, the following notice is applicable:

U.S. GOVERNMENT RIGHTS Programs, software, databases, and related documentation and technical data delivered to U.S. Government customers are "commercial computer software" or "commercial technical data" pursuant to the applicable Federal Acquisition Regulation and agency-specific supplemental regulations. As such, the use, duplication, disclosure, modification, and adaptation shall be subject to the restrictions and license terms set forth in the applicable Government contract, and, to the extent applicable by the terms of the Government contract, the additional rights set forth in FAR 52.227-19, Commercial Computer Software License (December 2007). Oracle America, Inc., 500 Oracle Parkway, Redwood City, CA 94065.

This software or hardware is developed for general use in a variety of information management applications. It is not developed or intended for use in any inherently dangerous applications, including applications that may create a risk of personal injury. If you use this software or hardware in dangerous applications, then you shall be responsible to take all appropriate fail-safe, backup, redundancy, and other measures to ensure its safe use. Oracle Corporation and its affiliates disclaim any liability for any damages caused by use of this software or hardware in dangerous applications.

Oracle and Java are registered trademarks of Oracle and/or its affiliates. Other names may be trademarks of their respective owners.

Intel and Intel Xeon are trademarks or registered trademarks of Intel Corporation. All SPARC trademarks are used under license and are trademarks or registered trademarks of SPARC International, Inc. AMD, Opteron, the AMD logo, and the AMD Opteron logo are trademarks or registered trademarks of Advanced Micro Devices. UNIX is a registered trademark licensed through X/Open Company, Ltd.

This software or hardware and documentation may provide access to or information on content, products, and services from third parties. Oracle Corporation and its affiliates are not responsible for and expressly disclaim all warranties of any kind with respect to third-party content, products, and services. Oracle Corporation and its affiliates will not be responsible for any loss, costs, or damages incurred due to your access to or use of third-party content, products, or services.

# Contents

Preface		
Audience	v	
Documentation Accessibility	v	
Related Documents		
Conventions	v	

# 1 General Concepts

1.1	What Is TopLink?	1-1
1.1.1	What Is the Object-Persistence Impedance Mismatch?	1-2
1.1.2	The TopLink Solution	1-2
1.2	1.2 TopLink Key Features	
1.3	TopLink Metadata	1-3
1.4	TopLink Components	1-4
1.4.1	EclipseLink Core	1-5
1.4.2	Object-Relational (JPA 2.0)	1-5
1.4.3	Object-XML (JAXB)	1-5
1.4.3.1	TopLink SDO	1-6
1.4.4	Database Web Services	1-7
1.4.5	TopLink Grid	1-7
1.5	TopLink Application Architectures	1-8
1.5.1	Three-Tier Architectures	1-8
1.5.1.1	EJB Session Bean Facade	1-8
1.5.2	Java SE or Thick Client	1-8
1.5.3	Web Services	1-8
1.5.4	TopLink Database Web Services	1-8
1.6	Mappings	1-9
1.6.1	Relational Mappings	1-9
1.6.2	Object-Relational Data Type Mappings	1-9
1.6.3	Object-XML Data Type Mappings	1-9
1.7	TopLink/EclipseLink API	1-10

# 2 Building Blocks of a TopLink Project

2.1	1 Building Blocks for Object-Relational Mapping		
2.1.1	Object-Relational Entity Architecture	2-1	
2.1.1.1	Entities	2-2	

2.1.1.2	Persistence and Persistence Units	. 2-3
2.1.1.3	2.1.1.3 Entity Managers	
2.1.2 Adding Metadata Using Annotations		. 2-3
2.1.3 Configuration Files		. 2-4
2.1.3.1	About the Default Configuration Values	. 2-4
2.1.3.2	Configuring Persistence Units Using persistence.xml	. 2-4
2.1.3.3	Specifying TopLink Object-Relational Mappings Using eclipselink-orm.xml	. 2-4
2.1.4	Data Sources	. 2-5
2.1.5	TopLink Caches	. 2-5
2.1.5.1	Defining Cache Behavior	. 2-6
2.1.5.2	Caching in Clustered Environments	. 2-6
2.1.6	Database Queries	. 2-6
2.1.6.1	JPQL	. 2-6
2.1.6.2	Criteria Queries	
2.1.6.3	Query Hints	. 2-7
2.1.6.4	Advanced TopLink Native Query Support	. 2-7
2.2	Building Blocks for Object-XML Mapping	. 2-8
2.2.1	Using TopLink Object-XML as the JAXB Provider	. 2-9
2.2.2	Object-XML Architecture	. 2-9
2.2.2.1	JAXB Contexts and JAXB Context Factories	2-10
2.2.3	Serving Metadata for Object-XML	2-10
2.2.4	XML Bindings	2-10
2.2.5	Specifying TopLink Object-XML Mappings Using eclipselink-oxm.xml	2-11
2.2.6	Querying Objects by XPath	2-11

# 3 Development Tools for TopLink

Oracle JDeveloper	3-1
Oracle Enterprise Pack for Eclipse	3-1
Eclipse	3-2
NetBeans	3-3
	Oracle Enterprise Pack for Eclipse Eclipse

# Preface

Oracle TopLink links object-oriented programs with relational data structures. Using TopLink, you can build high-performance applications that store persistent object-oriented data in a relational database. TopLink successfully transforms object-oriented data into either relational data or XML documents. Using TopLink, you can integrate persistence and object-transformation into your application, while staying focused on your primary domain problem by taking advantage of an efficient, flexible, and field-proven solution.

# Audience

This document is intended for application developers and administrators who want to know more about the concepts behind TopLink and its features.

# **Documentation Accessibility**

For information about Oracle's commitment to accessibility, visit the Oracle Accessibility Program website at http://www.oracle.com/pls/topic/lookup?ctx=acc&id=docacc.

#### Access to Oracle Support

Oracle customers have access to electronic support through My Oracle Support. For information, visit http://www.oracle.com/pls/topic/lookup?ctx=acc&id=info or visit http://www.oracle.com/pls/topic/lookup?ctx=acc&id=trs if you are hearing impaired.

# **Related Documents**

For more information, see the following documents in the Oracle TopLink documentation set:

- Solution Guide for Oracle TopLink
- EclipseLink Documentation Center at http://wiki.eclipse.org/EclipseLink/UserGuide
- "Oracle TopLink" in Oracle Fusion Middleware Release Notes for Linux x86

# **Conventions**

The following text conventions are used in this document:

Convention	Meaning
boldface	Boldface type indicates graphical user interface elements associated with an action, or terms defined in text or the glossary.
italic	Italic type indicates book titles, emphasis, or placeholder variables for which you supply particular values.
monospace	Monospace type indicates commands within a paragraph, URLs, code in examples, text that appears on the screen, or text that you enter.

# **General Concepts**

This chapter describes Oracle TopLink and its key features: the components that constitute TopLink, metadata, application architectures, mappings, and the API.

This chapter contains the following sections:

- Section 1.1, "What Is TopLink?"
- Section 1.2, "TopLink Key Features"
- Section 1.3, "TopLink Metadata"
- Section 1.4, "TopLink Components"
- Section 1.5, "TopLink Application Architectures"
- Section 1.6, "Mappings"
- Section 1.7, "TopLink/EclipseLink API"

# 1.1 What Is TopLink?

Oracle TopLink links object-oriented programs with relational data structures. Using TopLink, you can build high-performance applications that store persistent object-oriented data in a relational database. TopLink successfully transforms object-oriented data into either relational data or XML documents. You can integrate persistence and object-transformation into your application, while staying focused on your primary domain problem by taking advantage of an efficient, flexible, and field-proven solution.

TopLink includes EclipseLink. EclipseLink includes the open source implementation of the Java Persistence API (JPA) specification, plus extensions beyond what is defined in JPA. EclipseLink also includes the Java API for XML Binding (JAXB) specification. These extensions include persistence unit properties, query hints, annotations, TopLink's XML metadata, and TopLink's custom API. For a more detailed description of the contents of TopLink, see Section 1.4, "TopLink Components."

TopLink can be used with a wide range of Java Enterprise Edition (Java EE) and Java application architectures (see Section 1.5, "TopLink Application Architectures"). Use TopLink to design, implement, deploy, and optimize an advanced, object-persistence and object-transformation layer that supports a variety of data sources and formats, including the following:

 Relational—For transactional persistence of Java objects to a relational database accessed using Java Database Connectivity (JDBC) drivers.

- Object-Relational Data Type—For transactional persistence of Java objects to special purpose structured data source representations optimized for storage in object-relational data type databases such as Oracle Database.
- Object-XML—For nontransactional, nonpersistent (in-memory) conversion between Java objects and XML Schema Document (XSD)-based XML documents using JAXB.

TopLink supports Enterprise JavaBeans (EJB) 3.0 in Java EE and Java SE environments including integration with a variety of application servers, such as Oracle WebLogic Server, Oracle Glassfish Server, and IBM WebSphere Application Server.

The extensive suite of development tools that TopLink provides, including Oracle JDeveloper TopLink Editor, lets you quickly capture and define object-to-data source and object-to-data representation mappings in a flexible, efficient metadata format.

The TopLink runtime lets your application exploit this mapping metadata with a simple session facade that provides in-depth support for data access, queries, transactions (both with and without an external transaction controller), and caching.

For more information about TopLink, see Section 1.2, "TopLink Key Features."

## 1.1.1 What Is the Object-Persistence Impedance Mismatch?

Java-to-data source integration is a widely underestimated problem when creating enterprise Java applications. This complex problem involves more than simply reading from and writing to a data source. The data source elements include tables, rows, columns, and primary and foreign keys. The Java and Java EE programming languages include entity classes (regular Java classes or Enterprise JavaBeans (EJB) entity beans), business rules, complex relationships, and inheritance. In a nonrelational data source, you must match your Java entities with XML elements and schemas.

A successful solution requires bridging these different technologies and solving the object-persistence impedance mismatch—a challenging and resource-intensive problem. To solve this problem, you must resolve the following issues between Java EE and the data source elements:

- Fundamentally different technologies
- Different skill sets
- Different staff and ownership for each of the technologies
- Different modeling and design principles

As an application developer, you need a product that lets you integrate Java applications with any data source, without compromising application design or data integrity. In addition, as a Java developer, you need the ability to store (that is, persist) and retrieve business domain objects using a relational database or a nonrelational data source as a repository.

## 1.1.2 The TopLink Solution

TopLink addresses the disparity between Java objects and data sources. TopLink is a persistence framework that manages relational, object-relational data type, and XML mappings in a seamless manner. This lets you build applications that combine the best aspects of object technology with a specific data source. TopLink lets you do the following:

 Persist Java objects to virtually any relational database supported by a JDBC-compliant relational database

- Perform in-memory conversions between Java objects and XML documents using JAXB based on XML Schema Document (XSD)
- Map any object model to any relational or nonrelational schema, using Oracle JDeveloper TopLink Editor
- Generate TopLink DBWS service descriptors and accompanying files, using JDeveloper DBWSBuilder
- Use TopLink successfully, even if you are unfamiliar with SQL or JDBC, because TopLink offers a clear, object-oriented view of data sources

# 1.2 TopLink Key Features

TopLink provides an extensive set of features. You can use these features to rapidly build high-performance enterprise applications that are scalable and maintainable.

Some of the primary features of TopLink are the following:

- Nonintrusive, flexible, metadata-based architecture
- Architectural flexibility: Plain Old Java Objects (POJOs), JPA, JAXB, Service Data Objects (SDO), and web services provided by EclipseLink
- Advanced mapping support and flexibility: relational, object-relational data type, and XML
- Optimized for highly scalable performance and concurrency with extensive performance tuning options
- Comprehensive object caching support including cluster integration for some application servers (such as Oracle Fusion Middleware Server)
- Extensive query capability including: TopLink Expressions framework, Java Persistence Query Language (JPQL), Enterprise JavaBeans Query Language (EJB QL), and native SQL
- Just-in-time reading
- Object-level transaction support and integration with popular application servers and databases
- Optimistic and pessimistic locking options and locking policies
- Comprehensive visual design tools: Oracle JDeveloper TopLink Editor and Eclipse Dali Java Persistence Tools

For additional information and downloads, see the TopLink home page:

http://www.oracle.com/technology/products/ias/toplink/index.html

# 1.3 TopLink Metadata

TopLink metadata is the bridge between the development of an application and its deployed runtime environment. You can capture the metadata using:

 JPA annotations in Java files and the JPA-defined properties in the persistence.xml, eclipselink-orm.xml, and orm.xml files. Metadata is also captured by TopLink JPA annotations and TopLink property extensions in the persistence.xml file. The eclipselink-orm.xml file can also be used to specify TopLink property extensions beyond the JPA specification.

- JAXB annotations in Java files and JAXB-defined properties in the eclipselink-oxm.xml file. The eclipselink-oxm.xml file can be used to define TopLink property extensions beyond the JAXB specification.
- Java and the EclipseLink API

The metadata lets you pass configuration information into the runtime environment. The runtime environment uses the information in conjunction with the persistent classes, such as Java objects, JPA entities, and the code written with the TopLink API, to complete the application. See Section 2.1.2, "Adding Metadata Using Annotations" for more information.

Mappings can be stored external to the application. This can be as simple as making the eclipselink-orm.xml or eclipselink-oxm.xml file with the additional mapping information available on a web server as a file. It can also be more complex involving a server process that stores the mapping information and allows the information to be updated dynamically. For more information, see "EclipseLink/Examples/JPA/MetadataSource" in the EclipseLink documentation.

http://wiki.eclipse.org/EclipseLink/Examples/JPA/MetadataSource

# 1.4 TopLink Components

Figure 1–1 illustrates the components contained by Oracle TopLink. The following sections describe the components.

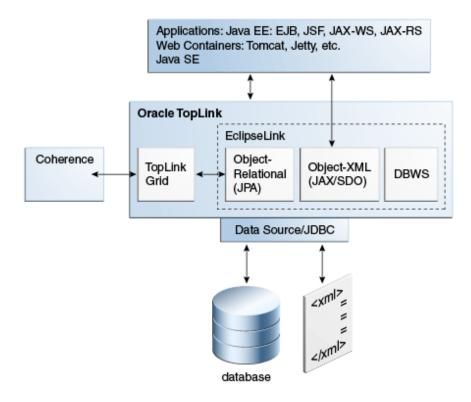


Figure 1–1 TopLink Components

This figure illustrates the relationship between TopLink components. Information stored in a database or in XML documents is transmitted to Oracle TopLink through a data source or JDBC.

Oracle TopLink contains TopLink Grid and EclipseLink. EclipseLink includes the open source implementation of the Java Persistence API (JPA) specification, plus extensions beyond what is defined in JPA. EclipseLink also includes the Java API for XML Binding (JAXB) specification. These extensions include persistence unit properties, query hints, annotations, TopLink's XML metadata, and TopLink's custom API. which contains JPA, JAX/SDO, and DBWS. TopLink Grid enables you to scale out JPA applications using Oracle Coherence (Coherence) and to write to the grid.

Oracle TopLink can be used by a variety of applications, including Java EE, EJB, JSF, JAX-WS, and JAX-RS. It can also be used in a number of different containers, including Tomcat and Jetty. It can also be used in standalone applications, such as in Java SE applications.

### 1.4.1 EclipseLink Core

The EclipseLink Core provides the EclipseLink runtime component. Access to the runtime component can be obtained directly through the EclipseLink API. The runtime environment is not a separate or external process—it is embedded within the application. Application calls invoke EclipseLink to provide persistence behavior. This function enables transactional and thread-safe access to shared database connections and cached objects. For more information, see Section 1.7, "TopLink/EclipseLink API."

### 1.4.2 Object-Relational (JPA 2.0)

JPA, part of the Java EE EJB 3.0 specification, simplifies Java persistence. It provides an object-relational mapping approach that lets you declaratively define how to map Java objects to relational database tables in a standard, portable way. JPA works both inside a Java EE application server and outside an EJB container in a Java Standard Edition (Java SE) application. The main features included in the 2.0 JPA update are:

- Expanded object/relational mapping functionality
  - Support for collections of embedded objects
  - Multiple levels of embedded objects
  - Ordered lists
  - Combinations of access types
- A criteria query API
- Standardization of query "hints"
- Standardization of additional metadata to support DDL generation
- Support for validation

### 1.4.3 Object-XML (JAXB)

Object-XML, also known as *MOXy*, is a TopLink component that enables you to bind Java classes to XML schemas. Object-XML implements JAXB which lets you provide mapping information through annotations and provide support for storing the mappings in XML format. The many advanced mappings that are available enable you to handle complex XML structures without having to mirror the schema in your Java class model.

The objects produced by the TopLink JAXB compiler are Java POJO models. They implement the necessary interfaces required by the JAXB specification. The JAXB runtime API can be used to marshal and unmarshal objects.

When using Object-XML as the JAXB provider, no metadata is required to convert your existing object model to XML. You can supply metadata (using annotations or XML) only when you must fine-tune the XML representation of the model.

Using TopLink Object-XML, you can manipulate XML in the following ways:

- Generate a Java Model from an XML schema
- Specify the EclipseLink MOXy JAXB runtime
- Use JAXB to manipulate XML
- Generate an XML schema from a Java model

For more information on Object-XML and these use cases, see "Getting Started with MOXy" in the EclipseLink documentation:

http://www.eclipse.org/eclipselink/moxy.php

TopLink provides maximum flexibility with the ability to control how your object model is mapped to an XML schema. There are many advantages to having control over your own object model:

- You can deesign the domain classes specifically for your application using the appropriate patterns and practices.
- You can use XPath-based mapping. This prevents the need for having a 1-to-1 relationship between classes and XML schema types. For more information, see "Mapping Simple Values" in the EclipseLink documentation.

http://wiki.eclipse.org/EclipseLink/UserGuide/MOXy/Simple\_ Values/Single\_Values/XMLDirectMapping

- You can instantiate objects in a way that is appropriate to your application (that is, using the default constructor).
- You can control your own class path dependencies. Most JAXB implementations
  put vendor specific code in the generated classes that add class path dependencies
  to your application.

One of the key advantages of TopLink is that the mapping information can be stored externally and does not require any changes to the Java classes or XML schema. This means that you can map your domain objects to more than one schema, or if your schema changes, you can update the mapping metadata instead of modifying your domain classes. This is also useful when mapping third-party classes, because you might not have access to the source to add annotations. You can also use annotations to provide the metadata.

### 1.4.3.1 TopLink SDO

The Service Data Objects (SDO) component provides the reference implementation of Service Data Objects version 2.1.1. The TopLink SDO implementation incorporates the reference implementation and provides additional features primarily used for converting Java objects to XML, and for building and using data object models that can be incorporated into service architectures.

TopLink SDO provides you with the following capabilities:

- Use of the SDO APIs
- Conversion an XML Schema to SDO metadata

- Customization of your XSD for SDO usage
- Use of dynamic data objects:
  - Use of dynamic data objects
  - Use of dynamic data objects to manipulate XML
- Use of static data objects
  - Run the SDO compiler—generate type safe data objects
  - Use type safe data objects to manipulate XML

For more information, see "Getting Started with EclipseLink SDO" in the EclipseLink documentation:

http://www.eclipse.org/eclipselink/moxy.php

#### 1.4.4 Database Web Services

TopLink Database Web Services (DBWS) enables simple and efficient access to relational database artifacts by using a web service. It provides Java EE-compliant client-neutral access to the database without having to write Java code. TopLink DBWS extends TopLink's core capabilities while using existing ORM and OXM components.

TopLink DBWS has two parts: a design-time component (DBWSBuilder) and a runtime provider component that takes a service descriptor (along with related deployment artifacts) and realizes it as a JAX-WS 2.0 Web service. The runtime provider uses EclipseLink to bridge between the database and the XML SOAP Messages used by web service clients. For information on DBWS architecture, see Section 1.5.4, "TopLink Database Web Services."

### 1.4.5 TopLink Grid

Oracle TopLink enables you to scale out JPA applications using Oracle Coherence (Coherence) and to write to the grid, treating the grid as the data source. TopLink Grid provides applications with a number of options on how they can scale, ranging from using Coherence as a distributed shared (L2) cache up to directing JPQL queries to Coherence for parallel execution across the grid to reduce database load. With TopLink Grid, you do not have to rewrite your applications to scale out.

TopLink Grid integrates the TopLink JPA implementation (EclipseLink) with Oracle Coherence and provides these development approaches:

- You can use the Coherence API with caches backed by TopLink Grid to access relational data with a special cache loader and cache store interfaces that were implemented for JPA.
- You can build applications using JPA and transparently use the power of the data grid for improved scalability and performance. In this JPA on the Grid approach, TopLink Grid provides a set of cache and query configuration options that lets you control how TopLink JPA uses Coherence.

**Note:** TopLink Grid functionality is provided by the toplink-grid.jar file. This file is available only if you have a license for Oracle Coherence.

# **1.5 TopLink Application Architectures**

You can use TopLink in a variety of application architectures, including three-tier and two-tier architectures, with or without Java EE, to access a variety of data types on both relational and nonrelational data sources.

# **1.5.1 Three-Tier Architectures**

The three-tier (or Java EE Web) application is one of the most common TopLink architectures. This architecture is characterized by a server-hosted environment in which the business logic, persistent entities, and the Oracle TopLink Foundation Library all exist in a single Java Virtual Machine (JVM).

The most common example of this architecture is a simple three-tier application in which the client browser accesses the application through servlets, JavaServer Pages (JSP), and HTML. The presentation layer communicates with TopLink through other Java classes in the same JVM, to provide the necessary persistence logic. This architecture supports multiple servers in a clustered environment, but there is no separation across JVMs from the presentation layer and the code that invokes the persistence logic against the persistent entities using TopLink.

### 1.5.1.1 EJB Session Bean Facade

A popular variation on the three-tier application involves wrapping the business logic, including the TopLink access, in EJB session beans. This architecture provides a scalable deployment and includes integration with transaction services from the host application server.

Communication from the presentation layer occurs through calls to the EJB session beans. This architecture separates the application into different tiers for the deployment. The session bean architecture can persist either Java objects or EJB entity beans

# 1.5.2 Java SE or Thick Client

A two-tier (client and server) application is one in which the application accesses TopLink directly. Although less common than the other architectures discussed here, TopLink supports this architecture for smaller or embedded data processing applications.

# 1.5.3 Web Services

A web services architecture is similar to the Web or session-bean architecture. However, in a web services architecture you encapsulate business logic (the service) in a web service instead of (or in addition to) using session beans. In a web services architecture, clients communicate with your application using XML.

As in any architecture, you can use TopLink to persist objects to relational data sources. However, in a web services architecture, you can also use TopLink to map your object model to an XML schema for use with the web service or as the web service XML serializer.

# 1.5.4 TopLink Database Web Services

TopLink database web services architecture is similar to the Web services architecture. However, in a TopLink database web services architecture, you use TopLink to automatically generate web services that expose database operations such as queries, DML statements, stored procedures, and stored functions. Using TopLink database web services, you can provide Java EE-compliant, client-neutral access to a relational database without having to write Java code.

As in any web services architecture, clients communicate with your application using SOAP (XML) messages. However, in a TopLink database web services architecture, you need only specify an XSD for persistent classes. Clients need only invoke the operations the TopLink database web service exposes to create, read, update, and delete these persistent objects. TopLink database web services return objects or row set data, depending on the type of operation.

# 1.6 Mappings

Mapping refers to relating an object or XML schema to a corresponding relational database table. TopLink can transform data between an object representation (such as a Java class) and a representation specific to a data source (such as a database table). This transformation is called mapping, and it is the core of a TopLink project.

A mapping corresponds to a single data member of a domain object. It associates the object data member with its data source representation and defines the means of performing the two-way conversion between object and data source.

TopLink is a metadata-driven mapping engine with the mappings for different data sources provided through annotations, XML, or for advanced use cases, they can be written and augmented by using code.

For more information, see Section 1.6.2, "Object-Relational Data Type Mappings" and Section 1.6.3, "Object-XML Data Type Mappings."

### 1.6.1 Relational Mappings

Relational mappings transform any object data member type to a corresponding relational database (SQL) data source representation in any supported relational database. Relational mappings let you map an object model to a relational data model.

Relational mappings can also transform object data members that reference other domain objects that are stored in other tables in the database and are related through foreign keys.

## 1.6.2 Object-Relational Data Type Mappings

Object-relational data type mappings transform certain object data member types to structured data source representations optimized for storage in specialized object-relational databases such as Oracle Database. Object-relational data type mappings let you map an object model into an object-relational model. You can use only object-relational data type mappings with specialized object-relational databases optimized to support object-relational data type data source representations.

For more information, see "Object-Relational Data Type Mappings" in the EclipseLink documentation:

http://wiki.eclipse.org/Object-Relational\_Data\_Type\_Mappings\_ %28ELUG%29

## 1.6.3 Object-XML Data Type Mappings

XML mappings transform object data members to the XML elements of an XML document whose structure is defined by an XML Schema Document (XSD). You can

map the attributes of a Java object to a combination of XML simple and complex types using a wide variety of XML mapping types.

Classes are mapped to complex types, object relationships map to XML elements, and simple attributes map to text nodes and XML attributes. The real power in using Object-XML is that when mapping an object attribute to an XML document, XPath statements are used to specify the location of the XML data.

TopLink stores XML mappings for each class in the class descriptor. TopLink uses the descriptor to instantiate objects mapped from an XML document and to store new or modified objects as XML documents.

TopLink provides XML mappings that are not defined in the JPA specification. Some of the Object-XML extensions are available through TopLink annotations; others require programmatic changes to the underlying metadata.

For more information on these mappings, see "Mapping Simple Values" in the EclipseLink documentation:

http://wiki.eclipse.org/EclipseLink/UserGuide/MOXy/Simple\_ Values/Single\_Values/XMLDirectMapping#Mapping\_to\_an\_Attribute

# 1.7 TopLink/EclipseLink API

The EclipseLink API component of TopLink provides the reference implementation for JPA 2.0 (JSR-317). The org.eclipse.\* classes encapsulate the EclipseLink API and provide extensions beyond the specification. These extensions include EclipseLink-specific properties and annotations. For more information on the API, properties and extensions. See "Using EclipseLink JPA Extensions" in the EclipseLink documentation:

http://wiki.eclipse.org/Using\_EclipseLink\_JPA\_Extensions\_ %28ELUG%29

The EclipseLink API component also includes the JPA interfaces in the javax.persistence package.

The older Native TopLink, "Classic" TopLink, and TopLink Essentials persistence products, which were represented by the oracle.toplink.\* classes, were removed from TopLink and replaced with the EclipseLink implementation.

# **Building Blocks of a TopLink Project**

This chapter describes the items that can be used in Object-Relational and Object-XML mapping projects.

This chapter contains the following sections:

- Section 2.1, "Building Blocks for Object-Relational Mapping"
- Section 2.2, "Building Blocks for Object-XML Mapping"

# 2.1 Building Blocks for Object-Relational Mapping

TopLink provides a complete, JPA 2.0-compliant JPA implementation. It provides complete compliance for all of the mandatory features, many of the optional features, and some additional features. The additional nonmandatory features include object-level cache, distributed cache coordination, extensive performance tuning options, enhanced Oracle Database support, advanced mappings, optimistic and pessimistic locking options, extended annotations, and query hints.

For more information, see "The EclipseLink JPA User's Guide" in the EclipseLink documentation:

http://wiki.eclipse.org/EclipseLink/UserGuide/JPA

The following sections describe many of these features.

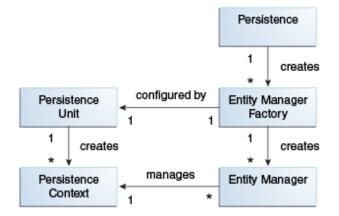
- Section 2.1.1, "Object-Relational Entity Architecture"
- Section 2.1.2, "Adding Metadata Using Annotations"
- Section 2.1.3, "Configuration Files"
- Section 2.1.4, "Data Sources"
- Section 2.1.5, "TopLink Caches"
- Section 2.1.6, "Database Queries"

### 2.1.1 Object-Relational Entity Architecture

The entity architecture is composed of entities, persistence units, persistence contexts, entity manager factories, and entity managers. Figure 2–1 illustrates the relationships between these elements:

- Persistence creates one or more EntityManagerFactory objects.
- Each EntityManagerFactory is configured by one persistence unit.
- EntityManagerFactory creates one or more EntityManager objects.

One or more EntityManagers manage one PersistenceContext.



#### Figure 2–1 Relationships Between Entity Architecture Elements

This figure illustrates the relationship between entity architecture elements. A Persistance class can create one or more EntityManagerFactory objects. An EntityManagerFactory object can create one or more EntityManagers. An EntityManagerFactory is configured by one Persistence Unit. The properties defined by the Persistence Unit are inherited by the EntityManager. The Persistence Unit defines the Persistence Context. The Persistence Context is the set of managed Entity instances within the EntityManager. One or more EntityManagers can manage a Persistence Context.

#### 2.1.1.1 Entities

An entity is any application-defined object with the following characteristics:

- It can be made persistent.
- It has a persistent identity (a key that uniquely identifies an entity instance and distinguishes it from other instances of the same entity type. An entity has a persistent identity when there is a representation of it in a data store).
- It is transactional in a sense that a *persistence view* of an entity is transactional (an
  entity is created, updated, and deleted within a transaction, and a transaction is
  required for the changes to be committed in the database). However, in-memory
  entities can be changed without the changes being persisted.
- It is *not* a primitive, a primitive wrapper, or built-in object. An entity is a
  fine-grained object that has a set of aggregated states that is typically stored in a
  single place (such as a row in a table) and have relationships to other entities.

The entity also contains entity metadata that describes the entity. Entity metadata is not persisted to the database. It is used by the persistence layer to manage the entity from when it is loaded until it is invoked at runtime. Metadata can be expressed as annotations on the Java programming elements or in XML files (descriptors).

Beginning with the current release, you can define and use extensible entities where mappings can be added spontaneously. In this case, the entity stores extended attributes within a map instead of static attributes. The entity then defines how values from this map are mapped to the database using an eclipselink-orm.xml mapping file. In addition to being able to dynamically define mappings, TopLink also enables these extended mappings to be stored and managed externally. This external storage enables your extended mappings to be defined while the application is running. For more information, see "EclipseLink/Examples/JPA/Extensibility" in the EclipseLink documentation:

http://wiki.eclipse.org/EclipseLink/Examples/JPA/Extensibility

#### 2.1.1.2 Persistence and Persistence Units

Persistence is a characteristic of an entity. This means that the entity can be represented in a data store, and it can be accessed at a later time.

A persistence unit identifies a persistable unit and defines the properties associated with it. It also defines the objects that must be persisted. The objects can be entity classes, embeddable classes, or mapped superclasses. The persistence unit provides the configuration for the entity manager factory. Entity managers created by the entity manager factory inherit the properties defined in the persistence unit.

#### 2.1.1.3 Entity Managers

An entity manager enables API calls to perform operations on an entity. Until an entity manager is used to create, read, or write an entity, the entity is a nonpersistent Java object. When an entity manager obtains a reference to an entity, that entity becomes managed by the entity manager. The set of managed entity instances within an entity manager at any given time is called its persistence context; only one Java instance with the same persistent identity can exist in a persistence context at any time.

You can configure an entity manager to read or write to a particular database, to persist or manage certain types of objects, and to be implemented by a specific persistence provider. The persistence provider supplies the implementation for JPA, including the EntityManager interface implementation, the Query implementation, and the SQL generation.

Entity managers are provided by an EntityManagerFactory. The configuration for an entity manager is bound to the EntityManagerFactory, but it is defined separately as a persistence unit. You name persistence units to enable differentiation between EntityManagerFactory objects. This way, your application obtains control over which configuration to use for operations on a specific entity. The configuration that describes the persistence unit is defined in a persistence.xml file. You name persistence units to be able to request a specific configuration to be bound to an EntityManagerFactory.

## 2.1.2 Adding Metadata Using Annotations

TopLink provides a set of proprietary annotations as an easy way to add metadata to the Java source code. The metadata is compiled into the corresponding Java class files for interpretation at run time by a JPA persistence provider to manage persistent behavior. You can apply annotations at the class, method, and field levels.

TopLink annotations expose some features of TopLink that are currently not available through the use of JPA metadata:

- Basic properties—By default, TopLink persistence provider automatically configures a basic mapping for simple types. Use these annotations to fine-tune the immediate state of an entity in its fields or properties.
- Relationships—TopLink has defaults for some relationships, such as OneToOne and OneToMany. Other relationships must be mapped explicitly. Use the annotations to specify the type and characteristics of entity relationships and to fine-tune how your database implements these relationships.

 Embedded objects—An embedded object does not have its own persistent identity; it is dependent upon an entity for its identity. By default, TopLink persistence provider assumes that every entity is mapped to its own table. Use the following annotations to override this behavior for entities that are owned by other entities.

# 2.1.3 Configuration Files

The following sections describe some of the key configuration files in a TopLink Object Relational Mapping project.

### 2.1.3.1 About the Default Configuration Values

Oracle TopLink is compliant with the JPA 2.0 specification. The configuration files enable you to change the default values of properties that are defined in the specification. The defaults are extensive and specified in Chapter 10, "Metadata Annotations" in the JPA specification.

#### http://jcp.org/en/jsr/detail?id=317

The configuration is done by exception: if a value is *not* specified in one of the configuration files, then a default value is used.

### 2.1.3.2 Configuring Persistence Units Using persistence.xml

Use the JPA persistence file, persistence.xml, to configure a persistence unit. A persistence unit defines the details that are required when you acquire an entity manager. You can specify any vendor-specific extensions in the file by using a <properties> element.

This file appears in the META-INF/ directory of your persistence unit JAR file or in the classpath.

For more information, see "Configuring Persistence Units Using persistence.xml" in the EclipseLink documentation:

http://wiki.eclipse.org/EclipseLink/UserGuide/JPA/Basic\_JPA\_ Development/Configuration/JPA/persistence.xml

## 2.1.3.3 Specifying TopLink Object-Relational Mappings Using eclipselink-orm.xml

The standard JPA orm.xml file is used to apply metadata to the persistence unit. It provides support for all of the JPA 2.0 mappings. You can use this file instead of annotations or to override JPA annotations in the source code. The EclipseLink eclipselink-orm.xml file supports the mappings defined by the orm.xml file and the full set of EclipseLink extensions beyond JPA 2.0.

For more information on the eclipselink-orm.xml file, see "Specifying EclipseLink Object-Relational Mappings Using eclipselink-orm.xml" in the EclipseLink documentation:

http://wiki.eclipse.org/EclipseLink/UserGuide/JPA/Basic\_JPA\_ Development/Configuration/JPA/eclipselink-orm.xml

See also "EclipseLink/Examples/JPA/EclipseLink-ORM.XML" in the EclipseLink documentation:

http://wiki.eclipse.org/EclipseLink/Examples/JPA/EclipseLink-ORM
.XML

**Note:** Using this mapping file enables many TopLink advanced features, but it may prevent the persistence unit from being portable to other JPA implementations.

### 2.1.4 Data Sources

An important part of the definition of the persistence unit is the location where the provider can find data to read and write. This is called the **data source**. In TopLink, the data source is often a database. The database location is specified in the form of a JDBC data source in the JNDI namespace of the server.

Typically, applications that use TopLink are run in the context of a JTA transaction. Specify the name of the data source in the jta-data-source element in the persistence.xml file. If the application is not run in the context of a transaction, then it is considered to be *resource-local*. In this case, specify the name of the data source in the non-jta-data-source element.

TopLink also lets you specify a non-relational database data source, such as an XML schema.

Applications that use TopLink can be run in standalone, or *Java SE*, mode. In this mode, the application runs outside the server, with a non-JTA compliant data source, and in a non-Oracle stack. In this case, you must provide driver-specific information, such as the JDBC driver class, the URL that the client uses to connect to the database, and the user name and password to access the database. For more information and an example of running an application in standalone mode, see

"EclipseLink/Examples/JPA/OutsideContainer" in the EclipseLink documentation:

http://wiki.eclipse.org/EclipseLink/Examples/JPA/OutsideContaine
r

See also "EclipseLink/Examples/JPA/Tomcat Web Tutorial" in the EclipseLink documentation:

http://wiki.eclipse.org/EclipseLink/Examples/JPA/Tomcat\_Web\_ Tutorial

### 2.1.5 TopLink Caches

By default, TopLink uses a shared object cache that caches a subset of all objects read and persisted for the persistence unit. The TopLink shared cache differs from the local EntityManager cache. The shared cache exists for the duration of the persistence unit (EntityManagerFactory or server) and is shared by all EntityManagers and users of the persistence unit. The local EntityManager cache is not shared and only exists for the duration of the EntityManager or transaction.

The benefit of the shared cache is that after an object is read, the database does not need to be accessed if the object is read again. Also, if the object is read by using a query, it does not need to be rebuilt, and its relationships do not need to be fetched again.

The limitation of the shared cache is that if the database is changed directly through JDBC, or by another application or server, the objects in the shared cache will be stale.

TopLink offers several mechanism to deal with stale data including:

- Refreshing
- Invalidation

- Optimistic locking
- Cache coordination

The shared cache can also be disabled, or it can be selectively enabled and disabled by using the @Cache or @Cacheable annotations.

TopLink also offers several different caching strategies, to configure how many objects are cached and how much memory is used.

If the application detects that the cache is out of date, it can clear, refresh, or invalidate it programmatically. Clearing the cache can cause object identity issues if any of the cached object is in use, so invalidating is safer. If you know that none of the cached objects are in use, then you can clear the cache.

For more information, see "EclipseLink/Examples/JPA/Caching" in the EclipseLink documentation.

http://wiki.eclipse.org/EclipseLink/Examples/JPA/Caching

#### 2.1.5.1 Defining Cache Behavior

TopLink provides an @Cache annotation which lets you define cache properties. The properties include cache type, size, and refresh rules, among others. See "Using the @Cache Annotation" in the EclipseLink documentation.

http://wiki.eclipse.org/EclipseLink/Examples/JPA/Caching#Using\_ the\_.40Cache\_Annotation

#### 2.1.5.2 Caching in Clustered Environments

Caching in a clustered environment can have problems because changes made on one server are not reflected on objects cached in other servers. This is not a problem for read-only objects, but it is for objects that are frequently updated.

TopLink offers several solutions to this problem.

- The cache can be disabled for the classes that frequently change.
- Cache coordination can be used to broadcast changes between the servers in the cluster to update or invalidate changed objects.
- Cache invalidation based on time-to-live or time-of-day.
- Optimistic locking prevents updates to stale objects and triggers the objects to be invalidated in the cache.

### 2.1.6 Database Queries

The object-relational component of TopLink supports a variety of queries.

### 2.1.6.1 JPQL

JPQL is a query language that is similar to SQL, but differs because it presents queries from an object model perspective and includes path expressions that enable navigation over the relationships defined for entities and dependent objects. TopLink enables you to use JPQL with regular Java objects. In TopLink, JPQL enables you to declare queries, using the attributes of each abstract entity in the object model.

The disadvantage of JPQL is that dynamic queries require performing string concatenations to build queries dynamically from web forms or dynamic content. JPQL is also not checked until runtime, making typographical errors more common.

These disadvantages are reduced by using the query criteria API, described in the next section.

See "JPQL" in the EclipseLink documentation.

http://wiki.eclipse.org/EclipseLink/UserGuide/JPA/Basic\_JPA\_ Development/Querying/JPQL

See also "EclipseLink/Release/2.1.0/JPAQueryEnhancements" in the EclipseLink documentation.

http://wiki.eclipse.org/EclipseLink/Release/2.1.0/JPAQueryEnhanc
ements

#### 2.1.6.2 Criteria Queries

JPA 2.0 defines a query criteria API to simplify dynamic query creation. Criteria queries can use parameters, and can use query hints the same as named queries. The query criteria API enables you to write any JQPL query—all JPQL keywords are defined in this API. The criteria API uses a set of Java interfaces to enable queries to be dynamically constructed. It also provides compile time checking for correctness to reduce the number of runtime typographical errors.

See "Criteria Query" in the EclipseLink documentation.

http://wiki.eclipse.org/EclipseLink/UserGuide/JPA/Basic\_JPA\_ Development/Querying/Criteria

#### 2.1.6.3 Query Hints

A TopLink query hint lets you customize or optimize a JPA Query beyond what is available in the JPA specification. Use TopLink JPA query hints to:

- Construct a JPA query
- Specify a JPA query using the @QueryHint annotation

See "Query Hints" in the EclipseLink documentation.

http://wiki.eclipse.org/EclipseLink/UserGuide/JPA/Basic\_JPA\_ Development/Query\_Hints

#### 2.1.6.4 Advanced TopLink Native Query Support

TopLink provides an expression framework (also known as *TopLink Native Query Support*) with which you can express queries in a database-neutral fashion as an alternative to SQL when writing queries not supported by JPQL. TopLink expressions offer the following advantages over SQL when you access a database:

- Expressions are easier to maintain because the database is abstracted.
- Changes to descriptors or database tables do not affect the querying structures in the application.
- Expressions enhance readability by standardizing the Query interface so that it looks similar to traditional Java calling conventions.
- Expressions enable read queries to transparently query between two classes that share a relationship. If these classes are stored in multiple tables in the database, TopLink automatically generates the appropriate join statements to return information from both tables.
- Expressions simplify complex operations.

TopLink automatically generates the appropriate SQL from the specified expression.

The expression framework lets you work with expressions, database queries, call objects, and native queries. For more information on the queries described in the following list, see "Native SQL Queries" in the EclipseLink documentation.

http://wiki.eclipse.org/EclipseLink/UserGuide/JPA/Basic\_JPA\_ Development/Querying/Native

JPA Query Using an EclipseLink DatabaseQuery

A TopLink DatabaseQuery is a query object that provides a robust API for handling a variety of database query requirements, including reading and writing at the object level and at the data level.

JPA Query Using a TopLink Call Object

Using the DatabaseQuery method setCall, you can define your own TopLink Call to accommodate a variety of data source options, such as SQL stored procedures and stored functions, EJB QL queries, and EIS interactions.

• Named Parameters in a Native Query

Using TopLink, you can specify a named parameter in a native query using the TopLink # convention.

JPQL Positional Parameters in a Native Query

Using TopLink, you can specify positional parameters in a native query using the Java Persistence Query Language (JPQL) positional parameter ?n convention to specify a parameter by number.

JDBC-Style Positional Parameters in a Native Query

Using TopLink, you can specify positional parameters in a native query using the JDBC-style positional parameter ? convention.

# 2.2 Building Blocks for Object-XML Mapping

The TopLink Object-XML component enables you to efficiently bind Java classes to XML schemas. Object-XML implements JAXB, enabling you to provide your mapping information through annotations and providing support for storing the mappings in XML format.

JAXB (Java Architecture for XML Binding—JSR 222) is the standard for XML Binding in Java. JAXB covers 100 percent of XML Schema concepts. TopLink provides a JAXB implementation with many extensions.

When using TopLink Object-XML as the JAXB provider, no metadata is required to convert your existing object model to XML. You can supply metadata (using annotations or XML) if you want to fine-tune the XML representation.

TopLink Object-XML includes many advanced mappings that let you handle complex XML structures without having to mirror the schema in your Java class model.

For more information, see "The EclipseLink MOXy (JAXB) User's Guide" in the EclipseLink documentation:

http://wiki.eclipse.org/EclipseLink/UserGuide/MOXy

The following sections describe many of these features.

- Section 2.2.1, "Using TopLink Object-XML as the JAXB Provider"
- Section 2.2.2, "Object-XML Architecture"
- Section 2.2.3, "Serving Metadata for Object-XML"

- Section 2.2.4, "XML Bindings"
- Section 2.2.5, "Specifying TopLink Object-XML Mappings Using eclipselink-oxm.xml"
- Section 2.2.6, "Querying Objects by XPath"

# 2.2.1 Using TopLink Object-XML as the JAXB Provider

To use TopLink Object-XML as your JAXB provider, you must identify the entry point to the TopLink JAXB runtime. This entry point is the JAXBContextFactory class.

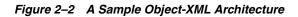
Create a text file called jaxb.properties and enter the path to the JAXBContextFactory class as the value of the javax.xml.bind.context.factory context parameter, for example:

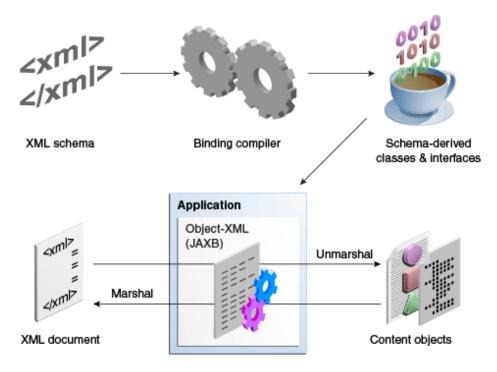
javax.xml.bind.context.factory=org.eclipse.persistence.jaxb.JAXBContextFactory

The jaxb.properties file must appear in the same package as the domain classes.

## 2.2.2 Object-XML Architecture

In the sample Object-XML architecture illustrated in Figure 2–2, the starting point is an XML schema. A binding compiler binds the source schema to a set of schema-derived program classes and interfaces. JAXB-annotated classes within the application are generated either by a schema compiler or the result of a developer adding JAXB annotations to existing Java classes. The application can either marshal data to an XML document or unmarshal the data to a tree of content objects. Each content object is an instance of either a schema derived or an existing program element mapped by the schema generator and corresponds to an instance in the XML.





This figure illustrates process in an Object-XML project. The starting point is an XML schema. A binding compiler binds the source schema to a set of schema-derived

program classes and interfaces. JAXB-annotated classes within the application are generated either by a schema compiler or the result of a developer adding JAXB annotations to existing Java classes. The application can either marshal data to an XML document or unmarshal the data to a tree of content objects.

### 2.2.2.1 JAXB Contexts and JAXB Context Factories

The JAXBContextFactory class is the entry point into the TopLink JAXB runtime. It provides the required factory methods and can create new instances of JAXBContext objects.

The JAXBContextFactory class has the ability to:

- Create a JAXBContext object from an array of classes and a properties object
- Create a JAXBContext object from a context path and a classloader

The JAXBContext class provides the client's entry point to the JAXB API. The JAXBContext class is responsible for interpreting the metadata, generating schema files, and for creating instances of these JAXB objects: Marshaller, Unmarshaller, Binder, Introspector, and Validator.

TopLink Object-XML offers several options when creating the JAXBContext object. You have the option of booting from:

- A list of one or more JAXB-annotated classes
- A list of one or more TopLink XML Bindings documents defining the mappings for your Java classes
- A combination of classes and XML Bindings
- A list of context paths
- A list of session names, referring to TopLink sessions defined in sessions.xml

## 2.2.3 Serving Metadata for Object-XML

In addition to the input options described in Section 2.2.2.1, "JAXB Contexts and JAXB Context Factories," TopLink Object-XML provides the concept of a MetadataSource object. This object lets you to store mapping information outside of your application and retrieve it when the application's JAXBContext object is being created or refreshed. For information on implementing MetadataSource, see "MetadataSource" in the EclipseLink documentation:

http://wiki.eclipse.org/EclipseLink/UserGuide/MOXy/Runtime/Metad
ataSource

## 2.2.4 XML Bindings

TopLink enables you to use all of the standard JAXB annotations. In addition to the standard annotations, TopLink offers another way of expressing your metadata—the TopLink XML Bindings document. Not only can XML Bindings separate your mapping information from your actual Java class, it can also be used for more advanced metadata tasks such as:

- Augmenting or overriding existing annotations with additional mapping information.
- Specifying all mappings information externally, without using Java annotations.

- Defining your mappings across multiple Bindings documents.
- Specifying virtual mappings that do not correspond to concrete Java fields.

For more information, see "XML Bindings" in the EclipseLink documentation:

http://wiki.eclipse.org/EclipseLink/UserGuide/MOXy/Runtime/XML\_ Bindings

### 2.2.5 Specifying TopLink Object-XML Mappings Using eclipselink-oxm.xml

You can use Java annotations to specify JAXB features in your TopLink projects. In addition to Java annotations, TopLink provides an XML mapping configuration file called eclipselink-oxm.xml. This mapping file contains the standard JAXB mappings and configuration options for advanced mapping types. You can use the eclipselink-oxm.xml file in place of or to override JAXB annotations in source code.

**Note:** Using this mapping file will enable many TopLink advanced features but it can prevent the model from being portable to other JAXB implementations.

### 2.2.6 Querying Objects by XPath

In addition to using conventional Java access methods to get and set your object's values, TopLink Object-XML also lets you access values using an XPath statement. There are special APIs on TopLink's JAXBContext that enable you to get and set values by XPath. For more information, see "Querying Objects by XPath" in the EclipseLink documentation.

http://wiki.eclipse.org/EclipseLink/UserGuide/MOXy/Runtime/Query
ing\_Objects\_by\_XPath

# **Development Tools for TopLink**

This chapter describes the support for TopLink provided by Oracle JDeveloper, Oracle Enterprise Pack for Eclipse, and the Eclipse and NetBeans development environments.

This chapter contains the following sections:

- Section 3.1, "Oracle JDeveloper"
- Section 3.2, "Oracle Enterprise Pack for Eclipse"
- Section 3.3, "Eclipse"
- Section 3.4, "NetBeans"

# 3.1 Oracle JDeveloper

Oracle JDeveloper is a Java EE development environment with end-to-end support to develop, debug, and deploy e-business applications and web services.

For JDeveloper information and downloads, see:

http://www.oracle.com/us/products/tools/019657.htm

JDeveloper includes a number of features to aid in the development of applications that use TopLink. These features include wizards to reverse engineer JPA entities from database tables and to generate EJB 3.0 Session Beans with EntityManager injection. It also includes methods for querying JPA entities and to test client generation.

Oracle JDeveloper's TopLink Editor enables you to quickly and easily configure and map your Java classes, EJB, and JPA entities to different data sources, including relational databases and XML schemas without using code. The TopLink editor supports multiple standards, including JPA and EJB 3.0.

The DBWSBuilder design-time utility enables you to generate a TopLink DBWS service descriptor and accompanying files. The utility automatically generates these files from database metadata to derive element-tag names and types. The utility also assembles the files into deployable archives.

For more information on Oracle JDeveloper's TopLink editor and DBWSBuilder, see JDeveloper online help.

# 3.2 Oracle Enterprise Pack for Eclipse

Oracle Enterprise Pack for Eclipse (OEPE) is a set of plug-ins designed to support Java EE development, where Eclipse is your preferred IDE.

For OEPE information and downloads, see:

# http://www.oracle.com/technetwork/developer-tools/eclipse/overvi ew/index.html

OEPE helps you complete the following tasks to create a persistence layer that uses TopLink JPA:

Configure the Persistence Provider for JPA Projects.

OEPE provides an EclipseLink project facet that you can use in your Eclipse JPA project. Selecting the EclipseLink project facet makes the following changes to your project:

- The project build path is automatically configured to include EclipseLink persistence provider JAR files shipped with Oracle WebLogic Server 11g Release 1. Note that, even though the library files are not shipped with earlier versions of Oracle WebLogic Server, you can download them using the facet configuration wizard.
- The database connection properties specific to EclipseLink can be automatically configured in the persistence.xml file of your Eclipse JPA project.
- Generate JPA Entities.

OEPE enables you to generate JPA entities using the OEPE JPA Entity Generation Wizard.

Annotate Java Classes.

Using OEPE, you can annotate existing Java classes (POJOs) with JPA annotations based on a database schema. When you do, Eclipse adds JPA annotations to the appropriate accessors.

Use a JPA Entity Diagram Editor.

OEPE provides graphical user interfaces for viewing entity relationship within a JPA project. Using the Entity Diagram Editor, you can view and modify relationships between entities, get easy access to the entity source code, and create additional object-relational mappings. Note that the editor lets you edit properties of both entities and their fields. You can also edit the persistence.xml file that describes the persistence context.

Use SQL Schema Viewer.

OEPE enables you to examine your database schema using the SQL Schema Viewer that displays tables and relationships between them. The viewer displays tables as table nodes. Each node lists all the columns in a table and shows column data types. The node also provides primary and foreign key indicators in the form of icons. Foreign key relationships between tables are represented by links in a form of arrows.

# 3.3 Eclipse

The Eclipse IDE provides a number of features and utilities to help you create, run, and maintain applications that use JPA. These capabilities are extended if you install OEPE.

For Eclipse IDE information and downloads, see:

http://www.oracle.com/technetwork/developer-tools/eclipse/overvi
ew/index.html

The Dali Java Persistence Tools Project provides extensible frameworks and tools for defining and editing object-relational mappings for JPA entities. JPA mapping support focuses on minimizing the complexity of mapping by providing entity generation wizards, design-time validation, and a robust UI for entity and persistence unit configuration.

For Dali information and downloads, see:

http://www.eclipse.org/webtools/dali

Other tools and utilities from the Oracle, open source, and third party vendor communities are available from the Eclipse Marketplace.

http://marketplace.eclipse.org/

# 3.4 NetBeans

NetBeans IDE bundles Oracle GlassFish Server 3.1.1, which includes Oracle TopLink. The IDE provides full support for JPA-based code development. This support includes entity class wizards for constructing entities and editor hints to ensure that entities conform to the JPA specification. NetBeans also provides a persistence unit editor for constructing a persistence.xml file.

For NetBeans information and downloads, see:

http://netbeans.org/index.html